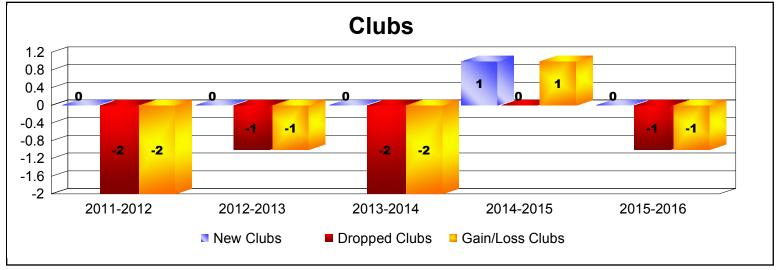
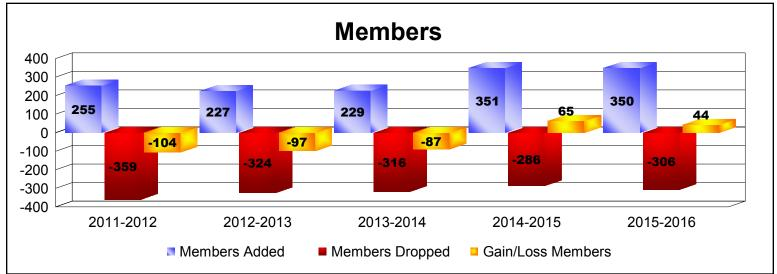
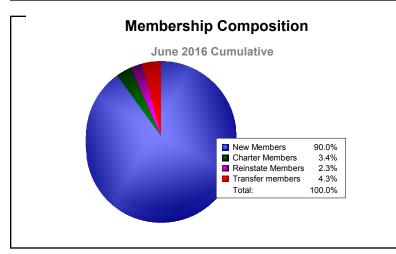
District 2 S5

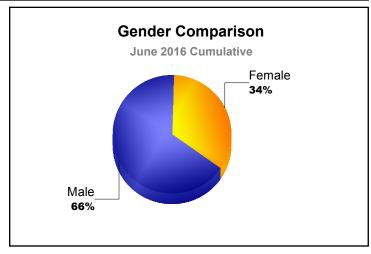
As of June 2016 Cumulative

Year	New Clubs	Dropped Clubs	Gain/ Loss Clubs	New Members	Charter Members	Reinstate Members	Transfer Members	Total Member Added	Total Members Dropped	Gain/ Loss Members
2011-2012	0	-2	-2	232	0	16	7	255	-359	-104
2012-2013	0	-1	-1	202	2	8	15	227	-324	-97
2013-2014	0	-2	-2	207	2	8	12	229	-316	-87
2014-2015	1	0	1	301	28	11	11	351	-286	65
2015-2016	0	-1	-1	315	12	8	15	350	-306	44
Average	0	-1	-1	251	9	10	12	282	-318	-36









MBR0065 Page 1 of 1 9/15/2016 10:40:59AM